July/2014

ISSN 1991-8690

الترقيم الدولى ٨٦٩٠ - ١٩٩١

website : http://jsci.utq.edu.iq

Email: utjsci@utq.edu.iq

Studying Effect of Solar Concentrator Type on Small Signal Gain for Pumping Nd: YAG Crystal

Laser and Optoelectronics Center- Ministry of science & Technology *hushamabid@yahoo.com

Abstract

In this research, solar flux is applied as a source for pumping Nd:YAG crystal. Lasing action could be gained when there is enough pumped solar flux expressed in term of small signal gain, SSG. Concentration ratio is the term of determining how the solar flux is close to produce SSG for lasing action. Concentration is achieved by applying a concentrator. Two types of concentrators are applied for comparison: Frensel lens and parabolic reflecting dish. It is found that, a solar intensity of 800 W/ m^2 incident on Frensel lens of aperture area (729) Cm² has a concentration ratio of (18000) compared with a parabolic reflecting dish of aperture area (7065) Cm² has a concentration ratio of (1000). It is clear that Frensel lens is preferred over parabolic reflecting dish because it meets the required value of SSG for lasing Nd:YAG crystal.

Keywords: concentration ratio, dish, Fresnel lens, small signal gain.

دراسة تأثير نوع المركز الشمسي على كسب الاشارة الصغيرة لضخ بلورة النيميديوم ياك مهند موسى عزاوي هشام عبد الملك عبد المجيد بشرى رزوقي مهدي

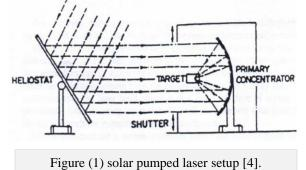
مركز الليزر و الكهروبصريات – وزارة العلوم و التكنولوجيا

الخلاصة

في هذا البحث ، استخدم الفيض الشمسي كمصدر لضخ بلورة النميديوم ياك. يمكن تحقيق الفعل الليزري للبلورة عندما يتم ضخها بالفيض الشمسي الكافي و الذي يعبر عنه بكسب الاشارة الصغيرة. يشير مصطلح نسبة التركيز الى مدى قرب مستوى الفيض الشمسي من الفعل الليزري. يمكن تحقيق التركيز من خلال استخدام مركز. تم استخدام نوعان من المركزات للمقارنة هما : عدسة فرنل و الطبق العاكس ذو القطع المكافى. وجد بأن لشدة فيض شمسي و قدره من خلال استخدام مركز. تم استخدام نوعان من المركزات للمقارنة هما : عدسة فرنل و الطبق العاكس ذو القطع المكافى. وجد بأن لشدة فيض شمسي و قدره من خلال استخدام مركز. تم استخدام نوعان من المركزات للمقارنة هما : عدسة فرنل و الطبق العاكس ذو القطع المكافى. وجد بأن لشدة فيض شمسي و قدره منه حمل إلى من من المعني عدسة فرنل ذات مساحة فتحة دخول قدرها ٧٢٩ سم٢ فأنها تعطي نسبة تركيز قدرها ١٨٠٠ مرة مقارنة مع الطبق العاكس ذو القطع المكافىء ذو مساحة فتحة دخول قدرها ٧٠٦ سم٢ فأنه تعطي نصبة تركيز قدرها ١٠٠٠ مرة. يتبين بأن عدسة فرنل هي مفضلة على الطبق العاكس لانها تحقق قيمة كسب الاشارة الصغيرة لضخ بلورة النميديوم ياك.

Introduction

Solar radiation as a renewable energy source can be converted directly or indirectly into other forms of energy, such as heat electricity and pumping active media of laser system [1, 2]. Solar pumped lasers convert broadband solar radiation into coherent and narrowband laser emissions [3]. Solar concentrators increase the amount of incident energy on the absorber surface as compared to that on the concentrator aperture. The increase is achieved by the use of reflecting or refracting surfaces which concentrate the incident radiation onto a suitable absorber/ receiver. Due to the apparent motion of the sun, the concentrating surface is unable to redirect the sun rays on the absorber throughout the day if both the concentrating surface and the absorber surface are stationary. Several researchers have investigated lasers powered directly from solar energy. Figure (1) shows a schematic design of a system generating the solar laser using the side pumping technique.



Concept of solar concentration

Many concentrator types are possible for increasing the flux of the radiation on the receivers; they can be reflectors or refractors. They can be cylindrical to focus on a "line" or circular to focus on a "point". Receivers can be concave, flat or convex. These show there are two types Fresnel lens and parabola dish configurations which are shown in Figure (2).

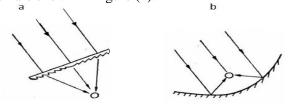


Figure (2) types of concentrator: (a) Fresnel lens (FL) (b) Parabolic collector.

There are two natural definitions of solar concentration ratio that have been in use; The first definition is strictly geometrical and named "Geometric Concentration" or "Area Concentration", while the second one is in terms of the ratio of the measured intensity and named "Intensity Concentration" or "Flux Concentration". The Area Concentration (C_{area}) is the ratio of the effective area of the aperture to the surface area of the absorber [4]:

$$C_{area} = \frac{A_a}{A_r} \tag{1}$$

Where A_a is the area of the aperture and A_r is the area of the receiver (the absorber) of the concentrator. The flux concentration (C_{flux}) is the ratio of the intensity at the aperture to that at the absorber [4].

$$C_{flux} = \frac{I_a}{I_r} \tag{2}$$

Where I_a is the value of flux at the aperture and I_r is the value of the flux at the receiver (the absorber) of the concentrator [5].

Solar pumping & SSG

The relationship between solar concentration ratio C_{area} and small signal gain laser, g_0 , is obtained by [6].

$$g_o = \sigma N W_P t s_p C_{area} \tag{3}$$

Table (1) shows optical properties of the Nd/YAG [7	Table (1)	shows optical	l properties	of the	Nd/YAG [7
---	-----------	---------------	--------------	--------	-----------

Doping density (Nd)	N	[1/cm3] 1.0×10 ²⁰
Stimulated emission cross section	σ	[cm ²] 3.2×10 ⁻¹⁹
Lifetime of upper laser level	t _{sp}	[<i>µs</i>] 240
Pumping Rate	W_p	[1/s] 1.12×10 ⁻³

For CW pumped Nd: YAG lasers the gain coefficient is typically on the order of $g_o = (0.05 - 0.1) \text{ cm}^{-1}$ and the optimum output coupling ranges (0.80 - 0.98) [7]. The laser output power can be written as [7]:

$$P_{out} = (\frac{\pi D^2 I_s}{4})(\frac{T}{(2L - \ln(R))})(g_o - (L - \ln(\sqrt{R})))$$
(4)

Where I_s is the saturation flux, D is rod diameter; T and R are the output mirror transmission and reflectivity,

J.Thi-Qar Sci.

respectively; and L is the loss per pass in the laser active media [4].

Experimental Measurement

A- We measured ratio of the effective area of the Fresnel lens aperture (729 cm^2) to the surface area of the absorber represented spot size diameter (15, 10,...) mm in optical screens, as shown in Figure(3).



Figure (3) experiment on natural sunlight with Fresnel lens.

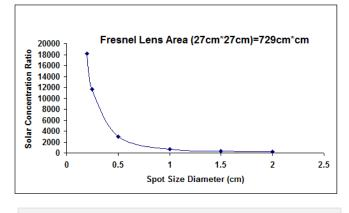
B-Repeat this test, we measured ratio of the effective area of the dish aperture (7065 cm²) to the surface area of the absorber represented spot size diameter (60, 50, 40,...) mm ,as shown in Figure(4).

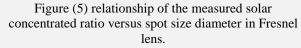


Figure (4) experiment on natural sunlight with dish.

Results and discussion

The system set-up of Fresnel lens is illustrated in figure (3). The experiment was done on a clear day at which the solar flux was approximately $800 \text{ W}/\text{m}^2$. The relationship of the measured solar concentrated ratio versus spot size diameter is plotted in figure (5).





From Figure the solar (5), the highest value of concentrated ratio is achieved when the spot size diameter is smaller and less valuable when a large spot size diameter .From here we conclude that the solar concentration ratio can be increased by reducing the spot size diameter and increase the area of the Fresnel lens. When we used the dish instead of the lens the results were less important, although that the area of the dish is greater than the Fresnel lens. Figure (6) shows that the best value of the solar concentrated ratio up to (1000) and this value is not acceptable for the pumping Nd:YAG crystal.

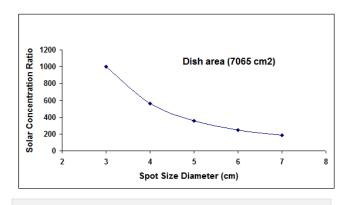
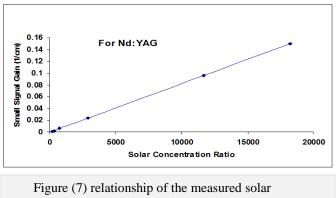


Figure (6) relationship of the measured solar concentration ratio versus spot size diameter in dish.

From the study of the relationship between the solar concentration ratios of Fresnel lens with small signal gain as represented in Figure (7). It is found that the values are acceptable for pumping laser active medium.

J.Thi-Qar Sci.



concentration ratios for Fresnel lens With small signal

The relationship between the solar concentration ratios of dish with small signal gain is represented in Figure (8). This result is not acceptable for laser, because of these values are too small compared with the required values.

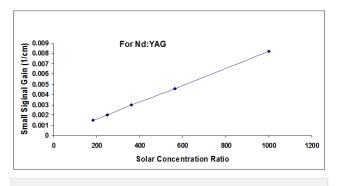
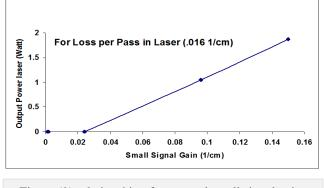
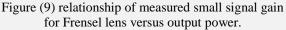


Figure (8) relationship of measured solar concentration ratios for dish versus small signal gain.

The laser output power from equation (4) under L is the loss per pass in the laser 0.025cm⁻¹ with small signal gain. Best values for the laser when solar concentration ratio is high. We conclude that the value of laser output depend on type, size of concentrator and active medium, see figure (9).





Conclusions

In this research, we studied more than a model for concentrating solar flux; namely solar dish and Fresnel lens. Small signal gain is calculated for Nd:YAG crystal by using the two types of solar concentrators in question. The results are good for the Fresnel lens, but not for the solar dish in spite of its bigger area which its concentration ratio is 1000 times only. First concentrator; namely the Frensel lens is necessary to increase pumped power for laser medium because it has the ability to increase solar concentration ratio to 18000 times, hence increasing small signal gain for laser medium to 0.14 cm⁻¹ reaching the required values; namely (0.05-0.1) cm⁻¹.

References

- [1] T.Yabe, B.Bagheri, *et al*: Journal of Applied Physics 104,083104, 2008.
- [2] T. Ohkubo, T. Yabe, *et al*: Optics Letters. 34, 2, January 15, 2009.
- [3] C. G. Young, Appl. Opt. 5, 993, 1966.
- [4] M.Weksler, J.Shwartz: IEEE J. Quantum Electronics.24, 6, 1988.
- [5] H P Garg, Solar Energy Fundamentals and Applications 2000.
- [6] M. Endo: Optics Express.15, 9, 2007.
- [7]W. Koechner, Solid-State Laser Engineering Springer, New York, 1992.